PAPER • OPEN ACCESS


International Conference on Informatics, Technology and Engineering 2017 (InCITE 2017)

To cite this article: 2017 IOP Conf. Ser.: Mater. Sci. Eng. 273 011001

View the article online for updates and enhancements.

Related content

- International Conference on Computing and Applied Informatics 2016 Poster
- Euroinvent ICIR 2018
- Welcome Remarks



IOP ebooks[™]

Bringing you innovative digital publishing with leading voices to create your essential collection of books in STEM research.

Start exploring the collection - download the first chapter of every title for free.



International Conference on Informatics, Technology and Engineering 2017 (InCITE 2017)

Sustainable Technology and Innovation: **Opportunities and Challenges**

24-25 August 2017: Bali, Indonesia

http://incite.ubaya.ac.id

A collaborative activity jointly organized by:



Universitas Surabaya **INDONESIA**

Suranaree University of Technology THAILAND

National Taiwan University of Technology **TAIWAN**



Solar Energy Research Center, Dalarna University **SWEDEN**

University of Wollongong **AUSTRALIA**



UNIVERSITY OF WOLLONGONG AUSTRALIA

Supported by:

Discovery Kartika Plaza Hotel Bali, INDONESIA



Content from this work may be used under the terms of the Creative Commons Attribution 3.0 licence. Any further distribution of this work must maintain attribution to the author(s) and the title of the work, journal citation and DOI. Published under licence by IOP Publishing Ltd

Scientific Committee (International Reviewers)

- Assoc. Prof. Azharul Karim, Ph.D. (Queensland University of Technology, AUSTRALIA)
- Prof. Dinesh Kant Kumar, Ph.D. (Royal Melbourne Institute of Technology, AUSTRALIA)
- Prof. Willy Susilo, Ph.D. (University of Wollongong, AUSTRALIA)
- Assoc. Prof. Yassierli, Ph.D. (Institut Teknologi Bandung, INDONESIA)
- Prof. Ali Altway, Ph.D. (Institut Teknologi Sepuluh Nopember, INDONESIA)
- Prof. Dr-Ing. I Made Londen Batan (Institut Teknologi Sepuluh Nopember, INDONESIA)
- Assoc. Prof. Setiyo Gunawan, Ph.D. (Institut Teknologi Sepuluh Nopember, INDONESIA)
- Prof. Renanto Handogo, Ph.D. (Institut Teknologi Sepuluh Nopember, INDONESIA)
- Prof. Mauridhi Hery Purnomo, Ph.D. (Institut Teknologi Sepuluh Nopember, INDONESIA)
- Prof. Nur Iriawan, Ph.D. (Institut Teknologi Sepuluh Nopember, INDONESIA)
- Prof. I Nyoman Pujawan, Ph.D. (Institut Teknologi Sepuluh Nopember, INDONESIA)
- Asst. Prof. Budi Hartono, Ph.D. (Universitas Gadjah Mada, INDONESIA)
- Asst. Prof. Hanung Adi Nugroho, Ph.D. (Universitas Gadjah Mada, INDONESIA)
- Asst. Prof. Dr.rer.nat. Lanny Sapei (Universitas Surabaya, INDONESIA)
- Asst. Prof. Nemuel Daniel Pah, Ph.D. (Universitas Surabaya, INDONESIA)
- Prof. Joniarto Parung, Ph.D. (Universitas Surabaya, INDONESIA)
- Prof. Lieke Riadi, Ph.D. (Universitas Surabaya, INDONESIA)
- Prof. Katsuhiko Takahashi, Ph.D. (Hiroshima University, JAPAN)
- Asst. Prof. Dr.Eng. Wahyudiono (Nagoya University, JAPAN)
- Prof. Anton Satria Prabuwono, Ph.D. (King Abdulaziz University, KINGDOM OF SAUDI ARABIA)
- Assoc. Prof. Oki Muraza, Ph.D. (King Fahd University of Petroleum & Minerals, KINGDOM OF SAUDI ARABIA)
- Assoc. Prof. Azizi Abdullah, Ph.D. (Universiti Kebangsaan Malaysia, MALAYSIA)
- Assoc. Prof. Siti Norul Huda Sheikh Abdullah, Ph.D. (Universiti Kebangsaan Malaysia, MALAYSIA)
- Assoc. Prof. Md. Jan Nordin, Ph.D. (Universiti Kebangsaan Malaysia, MALAYSIA)
- Assoc. Prof. Mohammad Faidzul Nasrudin, Ph.D. (Universiti Kebangsaan Malaysia, MALAYSIA)
- Assoc. Prof. Rosmadi Fauzi, Ph.D. (University of Malaya, MALAYSIA)
- Assoc. Prof. Md. Nasir Sulaiman, Ph.D. (Universiti Putra Malaysia, MALAYSIA)
- Prof. Ravindra S. Goonetilleke, Ph.D. (Hong Kong University of Science & Technology, PRC)
- Assoc. Prof. Tan Kay Chuan, Ph.D. (National University of Singapore, SINGAPORE)
- Asst. Prof. Aldy Gunawan, Ph.D. (Singapore Management University, SINGAPORE)
- Asst. Prof. Hendry Raharjo, Ph.D. (Chalmers University of Technology, SWEDEN)
- Assoc. Prof. Waree Kongprawechnon, Ph.D. (Sirindhorn International Institute of Technology, THAILAND)
- Asst. Prof. Itthisek Nilkhamhang, Ph.D. (Sirindhorn International Institute of Technology, THAILAND)
- Assoc. Prof. Vatanavongs Ratanavaraha, Ph.D. (Suranaree University of Technology, THAILAND)
- Assoc. Prof. Yupaporn Ruksakulpiwat, Ph.D. (Suranaree University of Technology, THAILAND)
- Assoc. Prof. Peerapong Uthansakul, Ph.D. (Suranaree University of Technology, THAILAND)

Steering Committee

Chair: Honorary Members:	Assoc. Prof. Ir. Markus Hartono, Ph.D., CHFP, IPM Prof. Joniarto Parung, Ph.D. Prof. Suksun Horpibulsuk, Ph.D. Prof. Nai-Wei Lo, Ph.D. Prof. Mats Rönnelid, Ph.D. Prof. Willy Susilo, Ph.D.
Members:	Assoc. Prof. Amelia Santoso, Ph.D. Asst. Prof. Djuwari, Ph.D. Mr. Agung Prayitno Assoc. Prof. Emma Savitri, Ph.D. Assoc. Prof. Budi Hartanto, Ph.D. Mr. Sunardi Tjandra Asst. Prof. Nemuel Daniel Pah, Ph.D. Assoc. Prof. Elieser Tarigan, Ph.D. Assoc. Prof. Elieser Tarigan, Ph.D. Assoc. Prof. Jaya Suteja, Ph.D. Asst. Prof. Dr.rer.nat. Lanny Sapei Assoc. Prof. Hudiyo Firmanto, Ph.D. Assoc. Prof. Restu Kartiko Widi, Ph.D.

Organizing Committee

Chair: Secretary: Treasurers:	Assoc. Prof. Eric Wibisono, Ph.D. Assoc. Prof. Rudy Agustriyanto, Ph.D. Ms. Dhiani Tresna Absari Ms. Arum Soesanti
Secretariat:	Mr. Rahman Dwi Wahyudi (Coordinator)
	Ms. Yuana Elly Agustin
	Ms. Akbarningrum Fatmawati
	Ms. Yenny Sari
	Mr. Njoto Benarkah
Program:	Ms. Melissa Angga (Coordinator)
	Assoc. Prof. Susila Chandra, Ph.D.
	Mr. Susilo Wibowo
	Mr. Yunus Fransiscus
	Mr. Moh. Arbi Hadiyat
	Ms. Indri Hapsari
	Ms. Susana Limanto
	Mr. I Made Ronyastra
Website:	Mr. Daniel Soesanto
	Mr. Marcellinus Ferdinand Suciadi
Design:	Ms. Tyrza Adelia
Documentary:	Mr. Henry Hermawan
Doodmontary.	

InCITE 2017

IOP Conf. Series: Materials Science and Engineering 273 (2017) 011001 doi:10.1088/1757-899X/273/1/011001

Invited Speakers



Prof. Suksun Horpibulsuk, Ph.D.

Director Center of Excellence in Innovation for Sustainable Infrastructure Development Suranaree University of Technology THAILAND



Prof. Nai-Wei Lo, Ph.D. *Director* Taiwan Information Security Center National Taiwan University of Science and Technology TAIWAN



Prof. Mats Rönnelid, Ph.D. Energy and Environmental Technology Solar Energy Research Center Dalarna University SWEDEN



Prof. Willy Susilo, Ph.D. Director Center for Computer and Information Security Research University of Wollongong AUSTRALIA

Welcome Remarks, Chair of the Steering Committee

Welcome to Bali! Welcome to our very first International Conference on Informatics, Technology and Engineering (InCITE) 2017 held by Faculty of Engineering Universitas Surabaya (Ubaya), in collaboration with University of Wollongong (Australia), Solar Energy Research Center – Dalarna University (Sweden), Suranaree University of Technology (Thailand), and National Taiwan University of Science and Technology (Taiwan).

This international conference will be enlivened by a series of keynote speeches and parallel sessions delivered by scholars, researchers, practitioners and academicians who are coming from 5 different countries and more. More specifically, it is hoped that InCITE may link researchers and practitioners from various branches of engineering disciplines from around the world. This year's conference theme of Sustainable Technology and Innovation – Opportunities and Challenges will bring you to the critical awareness of what we have done and what we should contribute to our sustainable environment, society and economy, through the applied technology and innovation. All participants will disseminate information on the relevant and recent research and practice in engineering-based sustainability.

We would like to say thank you to all keynote speakers, presenters, and reviewers/scientific committees for the generous supports. In addition, our thank you to the Ubaya Foundation, Rector of Ubaya, Dean of Faculty of Engineering Ubaya, OC Chairman and members, SC members, and all InCITE committees.

We wish you a very pleasant and memorable stay and research networking event in InCITE 2017 Bali. We are looking forward to seeing you again at the 2nd InCITE 2019! Thank you very much. *Matur nuwun sanget.*

Assoc. Prof. Ir. Markus Hartono, Ph.D., CHFP, IPM

Welcome Remarks, Chair of the Organizing Committee

Rector of University of Surabaya: Prof. Dr. Joniarto Parung, Dean of Faculty of Engineering, University of Surabaya: Dr. Amelia Santoso, Honorary Keynote Speakers: Prof. Dr. Suksun Horpibulsuk, Prof. Dr. Nai-Wei Lo, Prof. Dr.

Mats Rönnelid, and Prof. Dr. Willy Susilo,

Fellow Participants, Distinguished Guests, Ladies and Gentlemen:

First of all, welcome to Bali, Indonesia, and welcome to the first International Conference on Informatics, Technology and Engineering (InCITE) 2017!

It is still vivid in my memory, one and a half year ago, when some colleagues and officials of our Faculty of Engineering discussed the possibility of organizing an international event, to substitute national seminars that some of our study programs held annually or bi-annually. The call for an international event is a necessity given 30 years of Faculty of Engineering's existence, and the dawn of University of Surabaya's Silver Anniversary next year. Such a level of maturity prompts us to contribute more to a larger scale. An international event will have greater exposure to international community, and consequently greater impact to us all.

The following process, however, was far from easy. We were inexperienced, but we were faithful to our mission. It took us some time until we were able to formulate the conference theme, found prominent scholars in the selected theme, and negotiated with them. We are very grateful that all four speakers whom we approached are here with us today, to deliver their insights on opportunities and challenges in sustainable technology and innovation. Let's give our big hands to them!

Sessions beyond those with our invited speakers will deliver four sub-themes, namely: *sustainable design & innovation, sustainable manufacturing & processes, sustainable energy & earth resources,* and *the role of IT in sustainable enterprise.* We are glad to inform you that our conference has attracted 67 papers from the first round of acceptance. After careful selection by a panel that consists of high-profile international reviewers around the world, we passed 50 papers. We are thankful to our international reviewers who worked very hard providing feedback to the submitted papers. We are indebted to such great service that they have given.

I sincerely hope that the exchange of knowledge throughout this event, be it from within the substance of academic papers or during the conference time, will enhance our professional network and benefit us in the long run. Thank you to all our speakers, reviewers, participants, and most of all my committee members who have been hand-in-hand with me in this long journey! You all have made our dream come true!

We hope you will have a wonderful conference and memorable stay in Bali this week. We are looking forward to seeing you again in the next two years!

Assoc. Prof. Eric Wibisono, Ph.D.

Conference Photographs





Table of contents

Volume 273

2017

International Conference on Informatics, Technology and Engineering 2017 (InCITE 2017) 24–25 August 2017, Bali, Indonesia

View all abstracts

Accepted papers received: 15 November 2017 Published online: 28 November 2017

Preface

OPEN ACCESS			011001
International Conf 2017)	ference on Informa	tics, Technology and Engineering 2017 (InCITE	
	View article	PDF	
OPEN ACCESS			011002
Peer review stater	nent		
	View article	PDF	
Papers			
The Role of IT in S	Sustainable Enter	prise	
OPEN ACCESS			012001
Text-based CAPTC	HAs over the years		
Y W Chow and W Su	usilo		
	View article	PDF	
OPEN ACCESS			012002
Computer vision s network	system for egg volu	me prediction using backpropagation neural	
J Siswantoro, M Y H	lilman and M Widias	ri	

	🗐 View article	🔁 PDF	
OPEN ACCESS			012003
coordinating with	bandwidth allocati	prithm considering path channel quality and ion	012003
Y C Lai, R Jayadi an			
	🔄 View article	PDF	
OPEN ACCESS			012004
Leaf App: Leaf red	cognition with deep	convolutional neural networks	
T L I Sugata and C	K Yang		
	🗐 View article	PDF	
Sustainable Ene	rgy & Earth Resou	rces	
OPEN ACCESS			012005
Recycled asphalt material	pavement – fly ash	n geopolymer as a sustainable stabilized pavement	
S Horpibulsuk, M H	oy, P Witchayaphong	g, R Rachan and A Arulrajah	
	🔳 View article	PDF	
OPEN ACCESS			012006
Effects of glass so composites	raps powder and g	lass fiber on mechanical properties of polyester	
K Sonsakul and W	Boongsood		
	🔳 View article	PDF	
OPEN ACCESS			012007
Phenol hydroxylat reaction time	tion on Al-Fe modifi	ied-bentonite: Effect of Fe loading, temperature and	
R K Widi, A Budhya	ntoro and A Christiar	nto	
	🗐 View article	🔁 PDF	
OPEN ACCESS			012008
Equilibrium study	for ternary mixture	s of biodiesel	
S Doungsri, T Sook	kumnerd, A Wongkot	olap and A Nuchitprasittichai	
✤ View abstract	Uiew article	PDF	
OPEN ACCESS			012009
Identification, me	asurement, and as	sessment of water cycle of unhusked rice	
agricultural phase	es: Case study at Ta	angerang paddy field, Indonesia	
N Hartono, Laureno	ce and H P Johannes		
	View article	🔁 PDF	

OPEN ACCESS				012010
Performance test Surabaya	of a grid-tied PV sy	stem to power a	split air conditioner system in	
E Tarigan				
	View article	🔁 PDF		
OPEN ACCESS				012011
Hydrolysis of alka	line pretreated bar	ana peel		
A Fatmawati, K Y G	unawan and F A Had	iwijaya		
	Tiew article	🄁 PDF		
Sustainable Mar	nufacturing & Proc	esses		
OPEN ACCESS				012012
Closed-loop simu distillation colum		zed control usin	g RGA for uncertain binary	
R Agustriyanto and	J Zhang			
	View article	🔁 PDF		
OPEN ACCESS				012013
An efficiency imp	rovement in wareho	ouse operation u	sing simulation analysis	
N Samattapapong				
	Uiew article	🔁 PDF		
OPEN ACCESS				012014
Modeling of the m (FLD) in deep drav		ank holder force	based on forming limit diagram	
S Candra, I M L Bat	an, W Berata and A S	S Pramono		
	🔳 View article	🔁 PDF		
OPEN ACCESS				012015
Single-tier city log	gistics model for sir	gle product		
N I Saragih, S Nur E	Bahagia, Suprayogi a	nd I Syabri		
	🔳 View article	PDF		
OPEN ACCESS				012016
Inventory model of waste disposal	optimization for sup	plier-manufactu	rer-retailer system with rework and	
A R Dwicahyani, E k	Kholisoh, W A Jauhar	, C N Rosyidi and	P W Laksono	
	🗐 View article	🄁 PDF		

A periodic review integrated inventory model with controllable setup cost, imperfect items, and inspection errors under service level constraint

R S Saga, W A Jauhari and P W Laksono

+ View abstract	🔳 View article	🔁 PDF
-----------------	----------------	-------

OPEN ACCESS			012018
A joint economic l environmental im	•	vith fuzzy demand, defective items and	
W A Jauhari and P \	N Laksono		
	View article	PDF	
OPEN ACCESS			012019
	oordination system with probabilistic o	model on single-supplier multi-buyer for multi- demand	
G Olivia, A Santoso	and D N Prayogo		
	View article	PDF	
OPEN ACCESS			012020
		e the optimal order quantities for multi-item multi- nstraints in kitchenware manufacturing	
D Saraswati, D K Sa	ari and V Johan		
	View article	PDF	
OPEN ACCESS			012021
From ISO 9001:2 aspiring organizat		015: Significant changes and their impacts to	
Y Sari, E Wibisono,	R D Wahyudi and Y L	io	
	View article	PDF	
OPEN ACCESS			012022
Improving delivery goods distributior		pined heuristic and optimization in a consumer	
E Wibisono, A Santo	oso and M A Sunaryo		
	View article	PDF	
OPEN ACCESS			012023
	rent concentrations nulsion: A kinetic st	of tween-20 combined with rice husk silica on the tudy	
L Sapei, I G Y H Sar	ndy, I M K D Suputra a	and M Ray	
	View article	PDF	
The effect of differ stability of o/w er L Sapei, I G Y H Sar	nulsion: A kinetic st ndy, I M K D Suputra a	tudy and M Ray	01202

Constrained optimization via simulation models for new product innovation

Nugroho A Pujowid	ianto		
	View article	🔁 PDF	

Sustainable Des	ign & Innovation		
OPEN ACCESS			012025
Affective design i	dentification on the	e development of batik convection product	
H Prastawa and R I	Purwaningsih		
➡ View abstract	Tiew article	PDF	
OPEN ACCESS			012026
Estimating life cy	cle cost for a produ	ct family design: The challenges	
T J Suteja, A Karim	, P K D V Yarlagadda	and C Yan	
	View article	🔁 PDF	
OPEN ACCESS			012027
An integrative fuz	zy Kansei engineeri	ng and Kano model for logistics services	
M Hartono, T K Chu	uan, D N Prayogo and	l A Santoso	
View abstract	🔳 View article	PDF	
OPEN ACCESS			012028
The impact of exp	atriates directors o	n the Indonesian company's performance	
I M Ronyastra			
➡ View abstract	🔳 View article	PDF	
OPEN ACCESS			012029
Survival analysis	for customer satisfa	action: A case study	
M A Hadiyat, R D W	/ahyudi and Y Sari		
	View article	🔁 PDF	
OPEN ACCESS			012030
Pattern analysis of	of fraud case in Taiv	van, China and Indonesia	
A H Kusumo, C-F C	hi and R S Dewi		
✤ View abstract	🔳 View article	PDF	
OPEN ACCESS			012031
Outdoor altitude s	stabilization of Qua	dRotor based on type-2 fuzzy and fuzzy PID	
H Wicaksono, Y G Y	/usuf, C Kristanto and	d L Haryanto	
	View article	🔁 PDF	
OPEN ACCESS			012032

Investigating the role of Fuzzy as confirmatory tool for service quality assessment (Case study: Comparison of Fuzzy SERVQUAL and SERVQUAL in hotel service evaluation)

R D Wahyudi

JOURNAL LINKS	
Journal home	
Information for organizers	
Information for authors	
Search for published proceedings	
Contact us	

Reprint services from Curran Associates

PAPER

From ISO 9001:2008 to ISO 9001:2015: Significant changes and their impacts to aspiring organizations

To cite this article: Y Sari et al 2017 IOP Conf. Ser.: Mater. Sci. Eng. 273 012021

View the article online for updates and enhancements.

IOP Publishing

From ISO 9001:2008 to ISO 9001:2015: Significant changes and their impacts to aspiring organizations

Y Sari, E Wibisono, R D Wahyudi and Y Lio

Department of Industrial Engineering, University of Surabaya, Raya Kalirungkut, Surabaya 60293, Indonesia

E-mail: ysari@staff.ubaya.ac.id

Abstract. ISO 9001:2015 is the latest version of ISO Quality Management System standard that has been updated recently from ISO 9001:2008. It is necessary for all organizations that have implemented and been certified with ISO 9001:2008 to prepare the transition and upgrade their Quality Management System because the certification will expire by September 2018. This paper attempts to provide knowledge on the significant changes from ISO 9001:2008 to ISO 9001:2015, what new requirements are added, and how they would impact the organizations. An exploratory and applied research was chosen as the research approach and aimed to explore what transition designs are needed to anticipate the changes as well as their impacts. The research applied a methodology of Plan-Do-Check-Action (PDCA) cycle into four organizations and their results were compared and discussed to explain the transition designs. Some qualitative methods such as observation and interview were used to collect the data. By addressing the new requirements, three transition designs that should be prepared are: (i) identifying needs from interested parties, (ii) analyzing internal and external factors of the organizations to formulate relevant strategies and quality objectives, and (iii) registering risks associated to business processes as well as organizational strategies.

Keywords: Standardization, ISO 9001: 2015, Quality Management System

1. Introduction

ISO 9001 is an International Standard of Quality Management System (QMS). This Standard describes the requirements for organizations to help them promote continual improvements and achieve customer satisfaction. This Standard has been revised several times [1, 2]. The first version which was published in 1987 and known as ISO 9001:1987 was formulated based on the concept of quality assurance. It comprised three classifications i.e. ISO 9001:1987 as a model for organizations with the creation of new products, ISO 9002:1987 for those without the creation of new products, and ISO 9003:1987 as a model for final inspection and testing purposes. The Standard was later developed into the second version i.e. ISO 9001:1994 and was improved based on the concept of preventive action. The third version, ISO 9001:2000, was formulated based on the concept of quality management to help organizations improve their business process. The fourth version was ISO 9001:2008 which underwent minor changes (merely to improve and make a better version of the standards) from the previous version.

Content from this work may be used under the terms of the Creative Commons Attribution 3.0 licence. Any further distribution of this work must maintain attribution to the author(s) and the title of the work, journal citation and DOI. Published under licence by IOP Publishing Ltd 1

ISO 9001 Quality Management System Standard is now transforming itself into a new brand with major changes from the earlier 2008 version. This new version was published in 2015 and known as ISO 9001:2015. The changes include more clauses and use a new concept and approach. The comparison of the changes between the old and new versions was well explained by [3]. If ISO 9001:2008 emphasizes on continual improvement and customer satisfaction, ISO 9001:2015 puts more focus on risk-based thinking. Risk-based thinking, as the concept and approach added in the new version, requires organizations to identify and analyze potential risks that could arise both from inside and outside of the organizations. Thus, organizations can formulate strategies to prevent any impact of the risks and they can be expectantly more resilient and sustainable by accommodating the risks. Other changes in the new version are the consideration of the organizational stakeholders' needs, the importance of knowledge management and less emphasis on documentation [4, 5]. The new version of ISO 9001 has 10 clauses and a brief comparison of clauses between both versions is presented in Table 1.

Table 1. The comparison of clauses between two latest versions of ISO 9001.

ISO 9001:2008	ISO 9001:2015
Clause 1: Scope	Clause 1: Scope
Clause 2: Normative References	Clause 2: Normative References
Clause 3: Terms and Definitions	Clause 3: Terms and Definitions
Clause 4: Quality Management System	Clause 4: Organizational context.
Clause 5: Management Responsibility	Clause 5: Leadership
Clause 6: Resource Management	Clause 6: Planning
Clause 7: Product Realizations	Clause 7: Support
	Clause 8: Operation
Clause 8: Measurement, Analysis and	Clause 9: Performance Evaluation
Improvements	Clause 10: Improvement

Previous related studies have been consistently conducted in the last four years. The period between 2014 and 2016 showed that among 219 internal researches on the design and application of various ISO conducted by Industrial Engineering, University of Surabaya – Indonesia [6], five of them were case study researches on service and manufacturing companies producing a generic methodology using Plan-Do-Check-Action (PDCA) approach. A study to improve the effectiveness and efficiency of ISO implementation was done by integrating the lean concept [7, 8] and its result was known as Lean Quality Management System (LQMS). The study was then continued with the application of simplified LQMS on some micro and small enterprises through QMS certification program [9]. Roy & Ghose [10] revealed the stress sensation of the QMS certified companies and their urgencies to adjust their QMS. Cochran [3] explained theoretically the necessary preparations in term of the upgrading process; however, practical experiences on designing and applying new version of ISO 9001 is needed to see the compatibility. The increasing demands from the QMS certified organizations to prepare the transition by September 2018 (otherwise their certifications will expire) called for this research. Hence, this research aims to: (i) identify the gap between existing QMS and the requirement of ISO 9001:2015, (ii) formulate action plans for bridging the gap, and (iii) derive the suggested transition designs and their impacts on organizations to cover the significant changes of ISO 9001:2015.

2. PDCA approach for research methodology

This research was an applied-exploratory research; it tried to explore the practical application of ISO 9001:2015 in some QMS certified organizations. The mixed qualitative and quantitative methods, displayed in Table 2, such as structured interview, questionnaire and sampling, literature review, focus group discussion, statistical analysis were used during data collection and analysis [10]. Figure 1 describes briefly the framework of Plan-Do-Check-Action (PDCA) approach that was used.

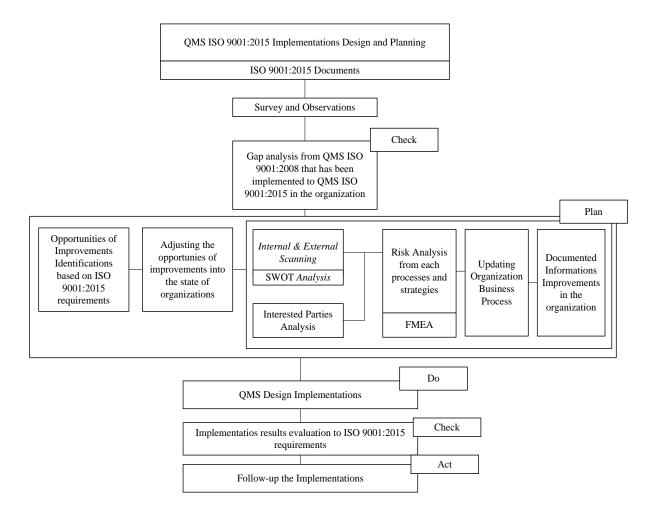


Figure 1. Research steps: PDCA cycle approach.

a. Gap identification and analysis (Check)

The main purpose of gap identification was to investigate how the current QMS complies with ISO 9001:2015 requirements. The gap identification was done through [6]: (i) a questionnaire comprising a list of questions derived from the requirements of the Standard, (ii) observation and survey, guided by the questionnaire, to collect the information on how the current QMS complies with the requirements. The gap identification, followed by its analysis, was aimed to present the percentage of conformity and nonconformity of current QMS towards the Standard. It also helped to identify opportunities for improvements in order to upgrade organizations' QMS.

b. Transition designs (Plan)

Based on the previous gap analysis, there would be several opportunities for improvement for transition designs, especially to take into consideration the changes in ISO 9001:2015. The transition designs covered the usage of concepts such as: (i) Strength Weakness Opportunity & Threat (SWOT) analysis to incorporate internal and external issues of organizations [11] in determining strategies and objectives, (ii) the stakeholders' analysis to identify the needs of interested parties of organizations [3], and (iii) the risk analysis [12]. Furthermore, this planning stage became the focal point of discussion in this publication.

c. Implementation of the transition designs (Do), Evaluation (Check) & Follow-up (Act).

The organizations need to implement the transition designs in order to validate them. After the organizations implement the transition designs, they are then able to evaluate the implementation to ensure the fulfilment of the Standard. Any feedback can be taken to revise the previous designs.

Table 2. The mixed qualitative & quantitative research	n methods.
---	------------

No	Research Step	Research Methods
1	Selection of research objects	Purposive sampling. There were four organizations voluntarily involved in the research, the selection criteria were the needs for
		upgrading the QMS and having been certified ISO 9001:2008
2	Gap identification between current QMS and ISO 9001:2015 requirements	<i>Questionnaire, observation & structured interview</i> . Gap identification was done using lists of questions, with two categorical answers i.e. confirm or not, supporting by observation to current QMS and secondary data.
3	Gap analysis	Descriptive statistics. Tabulated data and numerical analysis.
4	Proposed action plan to close the gap	<i>Literature review</i> . Literature search about the new requirements added to ISO 9001:2015 and their practical implications.
5	SWOT analysis, strategies and objectives formulation	Observation & interview. Using the specific concept to identify SWOT, involving the managerial level to validate the SWOT analysis and to formulate relevant strategies and objectives.
6	Stakeholders' analysis	<i>Focus group discussion.</i> Involving the discussion among the stakeholders' parties.
7	Risk identification	Observation & interview. Using the specific concept to identify risk, involving the operational level to registering the risks and determine the risk level.

3. Results and discussion

The framework of PDCA cycle as research methodology was applied into four organizations during 2016, with the characteristics of each organization described in Table 3. All organizations are located in East Java, one is in service industry (organization A) and the rest are manufacturers. Two of the organizations (C and D) are public-listed companies. All organizations have previously been certified by the earlier version of ISO 9001.

Research Objects	Location	Industry	Description
Organization A	Surabaya,	Library Unit of Service	Certified ISO 9001 since 2009.
	East Java	in a private university	
Organization B	Surabaya,	Thread manufacturer	Certified ISO 9001 since 2003.
-	East Java		Certified ISO 22001 since 2013.
Organization C	Sidoarjo,	Glass manufacturer	Certified ISO 9001 since 1996.
	East Java	Public-listed company	Certified ISO 14001 since 2005.
Organization D	Surabaya,	Snack manufacturer	Certified ISO 9001 since 2003.
-	East Java	Public-listed company	Certified ISO 22001 since 2010.

Table 3. Four organizations as research objects during 2016.

Gap identification analysis is presented in Table 4. The gap analysis showed that the compliance of current QMS of Organization A and B were 71.8% and 79.5%, respectively, i.e. both organizations indicated similar conformity level. These percentages of compliance (%C) could be categorized as high because both organizations had implemented the earlier version of ISO 9001 in which most of the requirements were similar to those in ISO 9001:2015, especially in clauses 5 (Leadership), 7 (Support), 8 (Operations), 9 (Performance Evaluation) and 10 (Improvement). For the latter organizations (C and D), the conformity levels were higher because both organizations were public-listed companies thus had anticipated in advance to upgrade their current QMS especially by preparing the risk assessment. Based on the highest non-conformity percentage of these four organizations, it can

be seen that most of the non-compliance occurred on clauses 4 (Organizational Context) and 6 (Planning), presumably because these were newly added requirements in ISO 9001:2015.

Clause of ISO 9001:2015	Organiz	Organization A		Organization B		ation C	Organization D	
Clause of 180 9001:2015	%C	%NC	%C	%NC	%C	%NC	%C	%NC
4. Organizational Context	40.0	60.0	40.0	60.0	81.6	18.4	50.0	50.0
5. Leadership	83.3	16.7	71.4	28.6	97.9	2.13	83.3	16.7
6. Planning	20.0	80.0	60.0	<i>40.0</i>	85.7	<i>14.3</i>	66.7	33.3
7. Support	95.0	5.0	100.0	0.0	100.0	0.00	95.0	5.0
8. Operation	73.2	26.8	97.8	2.2	100.0	0.00	100.0	0.0
9. Performance Evaluation	100.0	0.0	100.0	0.0	97.2	2.78	100.0	0.0
10. Improvement	90.9	9.1	87.5	12.5	100.0	0.00	75.0	25.0
Total	71.8	28.2	79.5	20.5	97.0	3.0	91.8	8.2

Table 4. The compliance of current (QMS with ISO 9001:2015 requirements.
--------------------------------------	--------------------------------------

Note: %C showed the percentage of compliance with the requirements of ISO9001:2015, %NC showed the percentage of non-compliance.

The impacts of the new version of the standard which could be taken as benefits for organizations were that the standard introduced risk-based thinking and helped the organizations address risks and opportunities in a systematic approach; it put more emphasis on leadership commitment especially on strategic planning. The changes in the new version can be divided into three groups:

- a. *Slight changes*. The existing QMS related to quality policy, resource management, management review, internal audit and corrective action has insignificantly changed and can remain the same as the previous one.
- b. *Moderate changes*. The existing QMS related to supply chain management, product or service provision, QMS scope, quality objectives and performance evaluation should be updated to comply with the standard.
- c. *Significant changes*. A list of new requirements, supported by the gap analysis above, should be incorporated into the current QMS from scratch. The description of the new requirements is described as follow [5]:
 - *Clause 4 Context of the Organization, Sub clause 4.1 Understanding the organization and its content.* The requirement states: "The organization shall determine external and internal issues that are relevant to its purpose and its strategic decision and that affect its ability to achieve the intended result(s) of its QMS." **Proposed action plan: transition design #1 (SWOT analysis)**,
 - Clause 4 Context of the Organization, Sub clause 4.2 Understanding the needs and expectation of interested parties. The requirement states: "The organization shall determine: (a) the interested parties that are relevant to the QMS, (b) the requirement of these interested parties that are relevant to the QMS. The organizational shall monitor and review information about these interested parties and their relevant requirements." **Proposed action plan: transition design #2 (stakeholder analysis)**,
 - *Clause 6 Planning, Sub Clause 6.1 Actions to address risks and opportunities.* The requirement states: "When planning for the QMS, the organization shall consider the issues referred to in 4.1 and 4.2 and determine the risks and opportunities." **Proposed action plan: transition design #3** (risk analysis), and
 - Clause 7 Support, Sub Clause 7.1.6 Organizational Knowledge. The requirement states: "The organization shall determine the knowledge necessary for the operation of its processes and

achieve conformity of products and services." Proposed action plan: management of information system, which is not discussed in this paper because the plan will be different and customized to each organization.

IOP Publishing

Throughout the literature review [3, 8] and brainstorming with experts and practitioners, there are three primary transition designs that should be prepared by organizations to upgrade their QMS from the earlier version to ISO 9001:2015: (1) the identification of internal and external factors of an organization (SWOT analysis), (2) the identification of interested parties of an organization (stakeholder analysis) and (3) the identification of risk (risk analysis). For further discussion, Organization A will be used as the case study to explain the examples of those three transition designs.

3.1. SWOT analysis

This analysis was aimed to identify the internal and external issues of an organization and the strategies were developed based on the SWOT analysis. A strategy should be followed by measurement indicators; therefore, the quality objectives of the current QMS need to be upgraded accordingly. Figure 2 explains how the SWOT analysis was done to determine the strategies and their quality objectives. Internal factors can be analyzed by using the value chain analysis to identify strengths and weaknesses through examining the organization's business processes. External factors can be analyzed by using Porter's Five Forces Model to identify organization's threats and opportunities. In Organization A, by combining its integrated information system (as the strengths) and the increasing usage of information technology (as the opportunities), a strategy as shown in Table 5 was formulated, i.e. to maximize the utilization of the Library by using the support of information technology. Its relevant quality objective was also formulated.

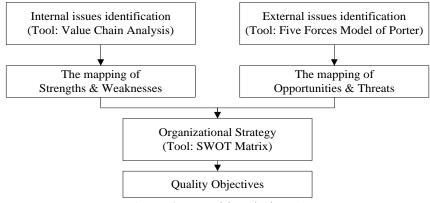


Figure 2. Transition design #1:

From SWOT analysis to organizational strategy and its quality objectives.

3.2. Stakeholder analysis

The objective of this analysis was to identify the interested parties of the organizations and their needs towards the organization. Thus, the organization can determine the business processes that can provide the realization of those needs. The term "interested parties" refers to the stakeholders and after their needs were determined, the organization could analyze whether the current processes were able to accommodate the needs. If not, the organization could create some new processes to fulfill the stakeholders' needs. In Organization A, the stakeholders of Library Unit of Service included the students, lecturers, owner, employees, government, suppliers, other related unit of services and the users from other universities. Table 6 shows an example on how the needs of students as one of the Library's stakeholders were captured in the QMS processes to accommodate the needs.

SWOT (Organization A)	Strategy	Related Business Process	Quality Objectives	Target	Measurement Method
Strength:	То	The	The increased	110%	Count the visitors
It has an integrated	maximize	provision	visitors of		of <i>digilib</i> and <i>elib</i> .
information system	the	of	library user		
Opportunity:	utilization	Information	interface or		The visitors of this
The increasing usage	of library		online service		period should be
of IT	service by		(<i>digilib</i> and		110% for previous
	using IT		elib)		period.

Table 5. A strategy and its quality objective were developed based-on the SWOT analysis.

Table 6. Transition design #2: From stakeholder's needs to related business proc	esses.
--	--------

Stakeholders	Needs				Related QMS Processes
Students	Library should provide good	٠	Complete collection	٠	The procurement process
	services which supported by	٠	Well-provided	٠	The circulation service of
	good and complete facilities		facilities		literature material
	as well as clear procedures.	٠	Good service quality	٠	The Recruitment process

3.3. Risk analysis

One of the major changes in ISO 9001:2015 is the concept of risk-based thinking, which requires the organization to determine the risk from its business processes or strategies. Risk needs to be addressed; it can cause high negative impact on organizational sustainability unless the organization can take control of it. Among the several methods for risk assessment, FMEA (Failure Mode and Effect Analysis) is the most common one that can be used by organizations for risk analysis [12, 13]. FMEA identifies failure potentials and determines the level of the risk by considering three scales of measurement, i.e. the severity (impact of the failure), occurrence (frequency of the failure) and detection (the inability of current control to detect the failure). The scales are weighted with the score of 1-10 or 1-5 (it is flexible as long as the organizations can define the meaning of the value). These three values are then multiplied to determine the RPN (risk priority number) where higher RPN indicates higher risk level. RPN is used to prioritize the risks; if the RPN reaches 25% of the total RPN then those risks should be anticipated [14].

There were two types of risks that were registered during the risk assessment, i.e. strategic and operational risks. Strategic risks were formulated by identifying any failure that could prevent the deployment of strategies. Operational risks were initially formulated by identifying any failure that is always faced by the process doer (internal source) or derived from the customer complaints (external source). The risk register can be updated subsequently during the period of internal audit to add the unidentified failure. Table 7 shows the examples of both strategic and operational risks in Organization A. The FMEA table above used the score of 1-5 for the value of Severity, Occurrence and Detection, with total maximum RPN of $5 \times 5 \times 5 = 125$. Thus, a failure with RPN higher than 25% of the total maximum RPN ($125 \times 25\% = 31.25$) should be immediately anticipated; the recommended actions should be proposed and implemented accordingly.

4. Conclusion

Organizations are urged to prepare the transition of their Quality Management System (QMS) from ISO 9001:2008 to ISO 9001:2015 before the previous certification expires. For organizations that already implemented the earlier version, there were already high compliance levels of current QMS with the requirements of ISO 9001:2015(with the average of 75%), although they had not done anything yet in term of transition preparation. The organizations could prepare these three major transition designs. Firstly, the organizations can formulate their strategies and relevant quality objectives based on the SWOT analysis. Secondly, they can accommodate the stakeholders' needs by defining relevant QMS business processes. Finally, they also need to register the strategic and

operational risks which can be done by using FMEA. The paper showed how these transition designs could be prepared and the examples as the result of implementation in a service organization were also provided. By performing these three major transition designs, the organization is expected to be able to cover the gap and meet the new requirements in ISO 9001:2015.

Strategies or	Potential	Potential	Potential S		0	Current	D	R	Recommended Action(s)		
Business	Failure	Effect(s) of	е	Cause(s)	с	Process	e	Р			
Process	Mode	Failure	v	of Failure	с	Controls	t	Ν			
Strategic Risk											
To maximize the	Overloaded	Online	3	Crowded	3	Historical	3	27	-		
utilization of	web	catalogue was		visitors		record of					
library service		inaccessible				web visitors					
				Operational	Ris	ĸ					
The Circulation	Books had	Books were	3	Limited	5	Periodic	5	75	Adding the activity to send		
Service of	not been	listed in online		quantity		checking			reminder to users through		
literature	returned by	catalogue but							email or smartphone		
material	the borrowers	not available							notifications before and		
		for rent							after the due date.		

Table 7. Risk register: Examples of strategic and operational risks.

5. References

- Stevenson T H and Barnes F C 2001 Fourteen years of ISO 9000: impact, criticisms, costs and benefits *Bus. Horizons* 44 pp 45–51
- [2] Rao Tummala V M and Tang C L 1996 Strategic quality management, Malcolm Baldrige and European quality award and ISO 9000 certification *Int. J. Qual. & Reliab. Manage.* 13 pp 8– 37
- [3] Cochran C 2015 ISO 9001:2015 in Plain English (Chico: Paton Professional)
- [4] Fonseca L M 2015 From quality gurus and TQM to ISO 9001: 2015: a review of several quality paths Int. J. Qual. Res. 9 pp 167–180
- [5] BSI 2015 BS EN ISO 9001:2015 Quality Management Systems Requirements (London: British Standards Institution)
- [6] Sari Y and Rosiawan M 2016 The orchestration of tri dharma activities in university to help increasing the competitive advantages of society *J. of Synergy* **1** pp 52–63
- [7] Sari Y, Hadiyat M A and Beatrice C 2015 The design and implementation of Lean Quality Management System National Conf. Proc. of Production System XI and Quality Engineering Management VI pp B123–B136
- [8] Blecken A, Zobel A and Maurantzas E 2010 Development of a lean quality management system: An integrated management system Adv. Manuf. and Sustainable Logist. (Lect. Notes Bus. Inf. vol 46) eds Dangelmaier W, Blecken A, Delius R and Klöpfer S (Berlin, Heidelberg: Springer) pp 141–151
- [9] Sari Y, Sugiarti Y, Wahyudi R D and Falencia K C 2016 The design and application of ISO 9001:2008 to help micro and small enterprises facing ASEAN Economic Community National Proc. of Community Services & Corporate Social Responsibility pp 176–193
- [10] Roy R and Ghose D 2016 Changeover from ISO 9001:2008 to the revised standard ISO 9001:2015 J. Res. Bus. Manage. 4 pp 89–93
- [11] Harvard Business School 2003 *Managing Change and Transition* (Massachusetts: Harvard Business School Publishing Corporation)
- [12] Merna T and Al-Thani F 2008 Corporate Risk Management (New Jersey: Wiley)
- [13] Paciarotti C, Mazzuto G and D'Ettore D 2014 A revised FMEA application to the quality control management *Int. J. Qual. & Reliab. Manage.* **31** pp 788–810
- [14] Kaho V R and Susilo L J 2010 *Risk Management Based-on ISO 31000 for Non-Banking Industry* (Jakarta: PPM)