



JURNAL TEKNOLOGI LABORATORIUM


Journal Homepage: www.teknolabjournal.com
 ISSN 2580-0191(Online) | ISSN 2338 – 5634(Print)



Original Research



Kluwih (Autocarpus camansi) leaves extract effects in zebrafish models of Parkinson's disease



Marisca Evalina Gondokesumo ¹, Krisyanti Budipramana ¹,
 Putu Dea Angelita Putri ¹, Ni Putu Diah Nopitasari ¹, Martanty Aditya ², Liza
 Yudistira Yusan ³

- ¹ Department Biology Pharmacy, Faculty of Pharmacy, University of Surabaya, Surabaya, Indonesia
- ² Department of Pharmacy, Faculty of Science and Technology, Ma Chung University, Malang, Indonesia
- ³ Department of Pharmacy, Faculty of Medicine, Hang Tuah University, Surabaya, Indonesia

Abstract: Parkinson's disease is a condition that affects the central nervous system in the brain and is brought on by a lack of dopamine. Uncontrollable tremors, uncoordinated movement, and stiffness characterize Parkinson's disease. Until now, the medication for Parkinson's disease is limited to relieve the symptoms and maintain the quality of life; thus, the progression of the disease can be delayed. In order to search for alternative therapy from herbs, *Kluwih (Artocarpus camansi)* has been used traditionally to relieve convulsants. This research aims to observe 96% ethanol extract of *A. camansi* leaves in dopamine and locomotor activity in adult male and female zebrafish (*Dario rerio*). The *A. camansi* extract concentration was 2.5; 5; 7.5; and 10 mg/ml for 28 days. Zebrafish locomotion was observed for 5 minutes on days 0; 7; 14; 21; and 28. ELISA measured the observations of dopamine after 28 days. The 96% ethanol extract of *A. camansi* leaves at 5 mg/ml can increase dopamine levels after induced with rotenone, but the dopamine level decreased at 7.5 and 10 mg/ml. The maximal concentration to increase locomotor activity is also at 5 mg/ml, along with dopamine concentration. Our findings revealed that 5 mg/ml of 96% ethanol extract of *A. camansi* leaves was the optimal dosage to stimulate dopamine release and enhance locomotor activity.

Keywords: Kluwih, Zebrafish, Parkinson, Rotenone, Dopamine.

INTRODUCTION

In the last 25 years, the prevalence of Parkinson's Disease has doubled increase globally. Disability and death due to Parkinson's are rapidly rising more than any other neurological disorder. According to the latest figures, in 2019, Parkinson's disease caused 5.8 million years of life with disability and resulted in 329,000 deaths, an increase of more than 100% since 2000.¹ This disease occupies the second position as the most common cause affecting individuals over 60, and it is estimated that by 2030, it will continue to increase by more than two-fold, in line with the increasing population of early aging.²

Parkinson's disease is uncommon in individuals younger than 50s, but its prevalence increases and peaks at ages 60 to 75. While the preference is roughly the same for both sexes, men are more susceptible to its effects with a ratio of 3:2.³ Parkinson's is a progressive neurodegenerative disease characterized by the loss of neurons in the substantia nigra resulting in decreased dopamine production and accumulation of Lewy bodies (LB) due to the formation of α -synuclein aggregates. The LB formation impairs the ubiquitin-proteasome degradation

Corresponding author.

E-mail address: marisca@staff.ubaya.ac.id (Marisca Evalina Gondokesumo)

DOI: [10.29238/teknolabjournal.v12i1.406](https://doi.org/10.29238/teknolabjournal.v12i1.406)

Received 11 March 2023; Received in revised form 25 April 2023; Accepted 01 May 2023

© 2023 The Authors. Published by [Poltekkes Kemenkes Yogyakarta](http://www.poltekkes.kemkes.go.id), Indonesia.

This is an open-access article under the [CC BY-SA](https://creativecommons.org/licenses/by-sa/4.0/) license.

process, causing the failure of adenosine triphosphate (ATP) production, which results in mitochondrial dysfunction.⁴ People with Parkinson's have mitochondrial dysfunction resulting in a malfunction of calcium ion regulation. More percentage of calcium in the body has a more toxic effect on neurons with α -synuclein aggregates accumulation.⁵ This condition also activates the formation of free radicals due to oxidative stress that occurs when an imbalance between reactive oxygen species (ROS) production and cellular antioxidant activity. Increasing ROS production can inhibit the tyrosine hydroxylase (TSH) enzyme by decreasing dopamine levels.^{6,7} Furthermore, the dopamine levels are inadequate to stimulate dopamine receptors in the striatum basal ganglia. It affects disturbances in locomotor activity characterized by slowed movements, tremors, stiffness, or balance problems.⁸

On the other hand, Zebrafish (*Danio rerio*) can be used as an experimental animal model for Parkinson's disease because it has a unique ventral telencephalon similar to the human brain striatum.^{5,9} Another advantage of zebrafish is that many genes and proteins are similar to humans, transparent and large embryos.¹⁰ While inducing Parkinson's disease in zebrafish models commonly use rotenone as a pesticide with neurotoxin.¹¹ Rotenone can penetrate cells, causing complex mitochondrial dysfunction and triggering the formation of oxidative stress,¹² which leads to dopaminergic and degenerative damage to peripheral motor nerves.⁵

Treatment of synthesis of Parkinson's disease uses several approaches, likes: 1) dopamine agonists such as levodopa, monoamine oxidase-b inhibitors such as selegiline, 2) anticholinergics such as trihexyphenidyl and N-methyl-D-aspartate (NMDA), 3) antagonists such as amantadine. All treatment is known to relieve and overcome the symptoms of Parkinson's due to improving the Activity of Daily Living (ADL) and Quality of Life (QOL), but they do not stop dopamine degradation.^{3,8} This condition encourages research to develop better neuroprotective therapy strategies as supportive therapies for Parkinson's disease. The supportive therapy should be highly effective for the disease remedy and common side effects for patients. It could use herbs; thus, one of the herbs that have the potential to be developed as a supporting herb for Parkinson's therapy is *kluwih* (*A. camansi*). *Kluwih* (*A. camansi*) has traditionally been reported to be used to treat seizures.¹³ *Kluwih* is a plant rich in compounds such as stilbenoids, aryl benzofurans, and flavonoids.¹⁴ Flavonoid group from *A. camansi* leaves could inhibit the activity of the acetylcholinesterase (AChE) enzyme, anticholinergic, and antioxidant, which is effective against Alzheimer's disease. In this study, we wanted to investigate the effect of 96% ethanol extract of *A. camansi* leaves on the expression of dopamine levels and motility (locomotor) activity in adult male and female zebrafish, which had been induced by rotenone.¹⁵

MATERIAL AND METHOD

Zebra Fish

Adult male and female zebrafish, wild-type strain blackfish, were obtained from Tulungagung cultivators in East Java, Indonesia. Zebrafish identification was obtained from Airlangga University, Faculty of Fisheries and Maritime Affairs, Surabaya, East Java, with identification number 074/ULMKILP/UA.FPK/12/2022. The zebrafish has been ages group into three different groups, such as (1) early adulthood (3 - 6 months) has 0.42 ± 0.04 g in mass body and 28.4 ± 0.75 mm for a length, (2) middle adulthood (7 - 9 months) has mass and length body at 0.62 ± 0.09 g and 31.6 ± 1.17 mm, and (3) late adulthood (> nine months) calculates in 0.08 g for mass and 30.6 ± 0.95 mm for length body. This research took late adulthood zebrafish to figure out elderly human from the 60s until the 75 as the most preferred in Parkinson's patients. Acclimatization was carried out for seven days, and maintenance was according to standard procedures approved by the research ethics committee of Airlangga University (No: 3.KEH.159.11.2022).

Chemical Material

The chemicals used included ethanol 96% (Merck), rotenone (Sigma R 8875), dimethyl sulfoxide (DMSO) (Sigma-Aldrich), and Tween 80 (Sigma-Aldrich), 2N HCl, chloroform, NH₄OH, dragendorf reagent, Mayer reagent, 10% NaCl, FeCl₃ reagent, gelatin, chloroform, CH₃COOH, concentrated H₂SO₄.

Extraction

Kluwih plants (*A. camansi*) were obtained and tested for termination at UPT Herbal Laboratory Materia Medika Batu, Malang, East Java, with letter of determination number 074/124/102.20-A/2022. *A. camansi* leaves dry powder (200gr) was extracted with 96% ethanol with a volume ratio of 1:10 and macerated for 3x24. The liquid extract was concentrated into a viscous extract using a Rotavapor® apparatus. The concentrated extract was made for several dosages, such as 2.5 mg/ml; 5mg/ml; 7.5 mg/ml; and 10 mg/ml.

Phytochemical Screening of *A. camansi* Leaves Extract

Phytochemical screening was carried out on the ethanol extract of *A. camansi* leaves, according to Sogandi & Amelia, 2020 which included testing the flavonoids, alkaloids, steroid-triterpenoids, phenolics, tannins, and saponins.

Rotenone and *A. camansi* Treatment

Zebrafish were induced to set Parkinsonis' disease model by adding 5 µg/L rotenone (Sigma R8875) to 2L of water in a 25 x 16.5 x 12.5 cm aquarium. The pool water is reversed every two days; thus, the concentration of rotenone in the aquarium is retained. Pool water temperature is maintained in the range of 24-25.5°C with the darkest cycle of 14:10 (Khotimah et al., 2015). The zebrafish are fed thrice daily with Tetra Bit and Color Tropical Flakes; Tetra Sales; Blackburn, Germany. The sample consisted of a 96% ethanol extract of *A. camansi* leaves in several dosages (2.5; 5; 7.5; and 10 mg/ml) given concurrently with rotenone for 28 days.

Analysis of Dopamine Levels with ELISA

Zebrafish were anesthetized by immersion in ice water (5 parts ice to 1 part water at 0-4°C for 30 seconds). The brain part of the fish head is carried by dissecting with the help of a dissecting microscope; then, the pure brain is extracted to obtain protein. The results of zebrafish brain extraction were tested for dopamine levels using the ELISA method (Fish Dopamine KIT Brand Biassay Technology Laboratory (BTLab) Cat.No EA0018FI).

Motility Observation

The locomotor activity test method was carried out by vertically dividing the aquarium into three zones (right sideline, middle line, and left side). Three vertical lines are drawn at identical intervals on the tank. Simple observations were made in this test to determine the locomotor activity of adult male and female zebrafish. Fish movements are captured in a 5-minute, then observed using the Tracker Video Analysis and Modeling software.

Data analysis

All data groups obtained from each treatment were analyzed using SPSS version 29 with one-way ANOVA ($p < 0.05$) for statistical analysis. These results are expressed as the mean \pm SD for each treatment group.

RESULTS AND DISCUSSION

Kluwih (*Artocarpus camansi*) is a species of the Moraceae family found in Indonesia, India, Malaysia, Africa, Australia, Brazil, and many other countries. Traditionally, breadfruit (*A. camansi*) has been effective in seizure treatment.¹³ The flavonoid group from *keluwih* leaves has been reported to inhibit the activity of the enzyme acetylcholinesterase (AChE), anticholinergic affected, and high antioxidant against Alzheimer's disease effectively.¹⁵ This study used breadfruit (*A. camansi*) as an antiparkinsonian agent for zebrafish rotenone-induced.

Phytochemical screening was carried out in this study to determine the class of compounds found in *A. camansi* leaves extract. The results of the phytochemical screening test showed that the 96% ethanol extract of *A. camansi* contained flavonoids, alkaloids, tannins, steroid-triterpenoids, and phenolic compounds (Table 1). Furthermore, dopamine levels and locomotor activity tests were evaluated on adult zebrafish of different sexes.

Table 1. Phytochemical Screening of 96% Ethanol Extract of *A. camansi* Leaves

Phytochemical	Annotation	Result
Flavonoids	+	Orange red precipitation
Alkaloids	+	White and orange precipitation
Tannins	+	Green brownish change in color
Steroid	+	No blue-greenish ring
Triterpenoids	+	Brownish ring
Phenolic	+	Dark blue and greenish blue color
Saponin	-	No foam

Dopamine Concentration

To determine the effect of rotenone and *A. camansi* extract (ACE) on dopamine levels, after 28 days, dopamine levels were tested using the ELISA method from adult male and female zebrafish brains.

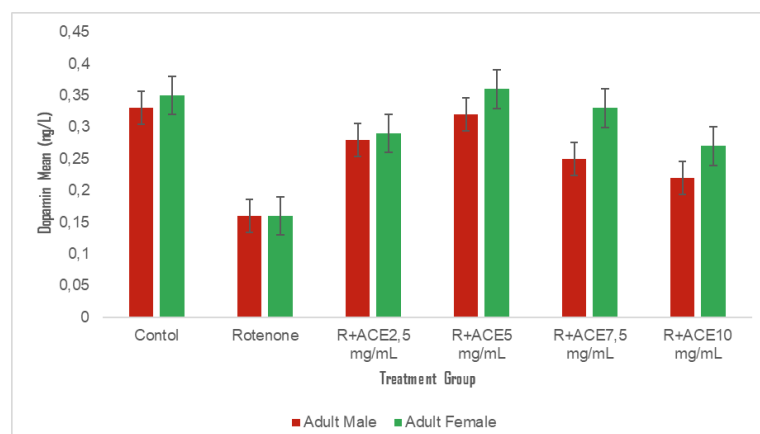


Fig 1. Dopamine levels of adult male and female zebrafish by induction of 96% ethanol extract of *A. camansi* leaves

Figure 1 shows that rotenone-induced significantly reduced dopamine levels compared to the control group ($p < 0.05$). Giving 96% ethanol extract of *A. camansi* leaves levels of 2.5 and 5 mg/L to adult male and female zebrafish can increase dopamine levels. Improving the concentration of *A. camansi* leaves extract, which is higher than 5 mg/L, is not followed by an increasing dopamine level, otherwise decreasing dopamine levels. Hence, a concentration of 5 mg/ml is the maximum concentration in protecting neurons from rotenone-induced damage and is also a concentration to keep dopamine levels stable.

Dopamine (DA) is a brain hormone that acts as a neurotransmitter that regulates movement or motor systems, maintaining mood, memory, sleep, and cognitive processes.¹⁶ Decreasing dopamine levels, cause increased Parkinson's symptoms with decreased motor activity and anxiety.²

Decreasing dopamine levels related with decrease locomotor activity is affected by the neurotoxin rotenone, which has a highly lipophilic structure. It encourages the molecules to quickly penetrates and cross the blood-brain barrier (BBB), then enters the central nervous system (CNS) and reach the position of the dopaminergic neurons.¹⁷ Apart from the lipophilicity aspect, from a structural perspective, rotenone has a similar structure to dopamine, driving it easier to penetrate the dopaminergic nervous system of zebrafish. The improved dopamine level after 96% ethanol extract of *A. camansi* leaves treatment induced by flavonoid compound as antioxidant agent linked with locomotor effect.

Locomotor Activity Assessment (Tank Test)

The effect of rotenone-induce and 96% ethanol extract of *A. camansi* leaves treatment from 28 days onward on locomotor activity in adult male and female zebrafish was evaluated by motility observation with a tank test every seven days.

Table 2. The Motility of Male Adult Zebrafish for each group

Day	Mortality means					
	Control	Rotenone	2,5	5	7,5	10
0	436,23± 3,25	459,40± 3,67*	472,57± 2,67**	486,80± 3,95**	437,73± 2,60**	420,70± 2,42**
7	459,17± 3,65	458,23± 4,83	409,77± 3,18**	463,73± 3,98**	429,03± 3,91**	436,73± 10,93**
14	472,23± 3,07	363,37± 2,95*	426,03± 4,27**	456,47± 4,74**	389,17± 3,50**	399,83± 7,35**
21	463,17± 2,83	335,83± 3,73*	412,57± 3,15**	561,73± 1,84**	456,83± 4,05**	413,20± 2,75**
28	500,97± 3,26	316,60± 4,00*	578,87± 53,77**	572,73± 2,80**	536,27± 3,80**	518,73± 60,63**

*Each value is expressed as the mean ± SD. The significant difference compared to the control (without treatment) (p<0.05).

** Each value is expressed as the mean ± SD. The significant difference compared to rotenone (p<0.05).

In Table 2, the group of adult male zebrafish that received rotenone was shown to experience a decrease in locomotor activity compared to the control group (p<0.05). The 96% ethanol extract of *A. camansi* leaves treatment of 2.5 and 5 mg/ml in the adult male zebrafish group decreased motility activity. It affected rotenone induction, compared to higher concentrations of 7.5 and 10 mg/ml did not cause increased locomotor activity. The concentration of 5 mg/ml is the optimal concentration to maintain the locomotor activity of male zebrafish, and this is in line with the maximum dopamine level of 5 mg/ml. The decreasing dopamine levels were aline with decreasing adult male zebrafish locomotor activity.

Furthermore, Ma'arif et al. (2022) found a similar result, which is more of 5 µg/L rotenone inducing a lack of locomotor activity in zebrafish.¹⁸ It seems that rotenone, a naturally occurring toxin and a widely used pesticide that inhibits the reduced form of nicotinamide-adenine dinucleotide dehydrogenase in mitochondria, imitates the neuropathological, neurochemical, and behavioral characteristics of Parkinson's disease in vertebrates.¹⁹ Even though this rotenone effect depends on several factors, such as temperature, pH, sunlight, depth of the aquarium, and the presence of organic debris,²⁰ the reduction in zebrafish

movement could be attributed to a decline in the velocity of motor nerve conduction.²¹

Table 3. The Mortality of Female Adult Zebrafish for each group

Day	Mortality means					
	Control	Rotenone	2,5	5	7,5	10
0	545,03± 4,17	522,53± 4,44*	519,07± 2,44	526,03± 2,48	519,97± 3,76	469,20± 78,53
7	535,90± 3,58	525,97± 2,63	457,17± 3,36**	509,20± 3,37**	478,43± 3,20**	377,07± 53,92**
14	496,83± 3,76	489,57± 2,97*	577,50± 1,81**	359,73± 57,27**	447,10± 3,42**	432,57± 3,00**
21	593,00± 2,31	458,93± 2,93*	415,40± 3,06**	553,00± 2,89**	586,40± 2,15**	348,30± 2,95**
28	575,53± 2,85	432,97± 2,55*	429,87± 53,77**	592,73± 1,10**	535,80± 4,03**	435,03± 1,16**

*Each value is expressed as the mean ± SD. The significant difference compared to the control (without treatment) ($p < 0.05$).

** Each value is expressed as the mean ± SD. The significant difference compared to rotenone ($p < 0.05$).

In this research, we observed different motility between adult male and adult female zebrafish. Table 3 contains the motility of adult female zebrafish with rotenone-induced resulting in decreased motility. The increase of motility activity in adult female fish began to be seen as stable in 5 mg/ml *A. camansi* extract after being induced by rotenone. Along with increasing the concentration of leaves extract of 7.5 and 10 mg/ml group concentration was not followed by an increase in locomotor activity in adult female zebrafish. This pattern was also observed in adult male zebrafish, which had no increasing activity despite increasing extract concentrations. From these results, it can be seen that the maximum concentration to maintain dopamine levels in both adult male and female fish is 5 mg/ml. In addition, this research shows that male zebrafish have lower dopamine with lower locomotor activity than female zebrafish. It relates to the research on humans with Parkinson's disease that adult males have high risk than adult females.²²

Several research has evaluated that 96% ethanol extract of *A. camansi* leaves dominated by a flavonoid, which is related to this research finding.^{13,23,24} Moreover, flavonoid has significantly affected Parkinson's disease ailment, proven by clinical research by Gao *et al.* (2012).²⁵ The research evaluated 438 men and 367 women who developed PD during 20–22 years of follow-up consuming flavonoid-rich foods, resulting in a lower risk of Parkinson's disease. This result is supported by the flavonoid activity as an antioxidant that overcomes ROS levels in the brains of patients caused by mitochondrial damage accumulation.²⁶

In several animal studies, flavonoids have been found to possess anti-inflammatory, antioxidant, and antidepressant properties.^{27,28} These effects are believed to result from their ability to regulate neurotransmitter levels in the brain by interacting with transcription factors, enzymes, and kinases or by modifying neurotransmitters themselves.²⁹ Flavonoids also appear to inhibit the production of reactive oxygen and nitrogen species, which can lead to mitochondrial DNA damage and lipid peroxidation due to their potent antioxidant properties. When combined with endogenous scavengers, flavonoids have a synergistic and additive effect.³⁰ They can interfere with more than three free radical-producing systems at

a time and ultimately enhance the action of endogenous antioxidants, reducing cellular damage.

CONCLUSION

The 96% ethanol extraction of *kluwih* (*A. camansi*) leaves treatment can increase dopamine levels and locomotor activity in adult male and female zebrafish. The maximum of *A. camansi* leaves extract in male and female zebrafish to maintain stable dopamine levels is 5 mg/ml. The results of the phytochemical screening showed that the *A. camansi* leaves extract positively possesses flavonoids, alkaloids, tannins, steroid-triterpenoids, and phenolics. Subsequent research continues to determine the active fractions and subfractions of the ethanol extract of *kluwih*, which can increase dopamine levels and locomotor activity.

AUTHORS' CONTRIBUTIONS

Marisca Evalina Gondokesumo: prepared the samples, designed the protocols, executed the protocols, wrote the manuscript, submit and revision the manuscript. Krisyanti Budipramana: reviewed and supervised the manuscript. Putu Dea Angelita Putri and Ni Putu Diah Nopitasari: data collection. Martanty Aditya and Liza Yudistira Yusan: data analytic and visualization statistically. All authors have read and approved the final manuscript.

ACKNOWLEDGEMENT

We would like to thank to Faculty of Pharmacy University of Surabaya and Faculty of Fisheries and Marine Sciences Airlangga University for facilities and material in this research.

FUNDING INFORMATION

This research received no specific grant from any funding agency in the public, commercial or not-for-profit sectors.

DATA AVAILABILITY STATEMENT

The utilized data to contribute in this research are available from the corresponding author on reasonable request.

DISCLOSURE STATEMENT

The views and opinions expressed in this article are those of the authors and do not necessarily reflect the official policy or position of any affiliated agency of the authors. The data is the result of the author's research and has never been published in other journals.

REFERENCE

1. World Health Organization (WHO). Parkinson disease, A public health approach. 1, 5 (2022).
2. Donadio, V. *et al.* The Effect of Curcumin on Idiopathic Parkinson Disease: A Clinical and Skin Biopsy Study. *J. Neuropathol. Exp. Neurol.* 81, 545–552 (2022).
3. Gunawan, G., Dalhar, M. & Kurniawan, S. N. Parkinson and Stem Cell Therapy. *MNJ (Malang Neurol. Journal)* 3, 39–46 (2017).
4. Robea, M. A. *et al.* Parkinson's Disease-Induced Zebrafish Models: Focussing on Oxidative Stress Implications and Sleep Processes. *Oxid. Med. Cell. Longev.* 2020, (2020).
5. Razali, K. *et al.* The Promise of the Zebrafish Model for Parkinson's Disease: Today's Science and Tomorrow's Treatment. *Front. Genet.* 12, (2021).
6. Hwang, O. Role of Oxidative Stress in Parkinson's Disease. *Exp. Neurobiol.* 22, 11–17 (2013).

7. Steinert, R. E. *et al.* Ghrelin, CCK, GLP-1, and PYY(3-36): Secretory controls and physiological roles in eating and glycemia in health, obesity, and after RYGB. *Physiol. Rev.* 97, 411–463 (2017).
8. Golbe. Parkinson's Disease: A guide for patients and their families. 32 (2014).
9. Oliveira, R. F. Mind the fish: Zebrafish as a model in cognitive social neuroscience. *Front. Neural Circuits* 7, 1–15 (2013).
10. Empitu, M. A. & Kadariswantiningsih, I. N. Modelling salt transport disorders of human kidney in zebrafish: the grain of salt. *J. Physiol.* 597, 5529–5530 (2019).
11. Khotimah, H., Ali, M., Sumitro, S. B. & Widodo, M. A. Asian Pacific Journal of Tropical Biomedicine. *Asian Pac. J. Trop. Biomed.* 5, 948–954 (2015).
12. Hanum, S., Widodo, M. A. & Rahayu, M. Pengaruh Ekstrak Pegagan (*Centella asiatica*) terhadap Ekspresi Tirosin Hidroksilase (TH) serta Aktivitas Lokomotor Ikan Zebra (*Danio rerio*). *J. Kedokt. Brawijaya* 29, 99–103 (2016).
13. Prakash, O., Jyoti, Kumar, A. & Gupta, R. Evaluation of anticonvulsant activity of *Artocarpus heterophyllus* Lam. Leaves (Jackfruit) in mice. *Der Pharm. Lett.* 5, 217–220 (2013).
14. Jagtap, U. B. & Bapat, V. A. *Artocarpus*: A review of its traditional uses, phytochemistry and pharmacology. *J. Ethnopharmacol.* 129, 142–166 (2010).
15. Das, S. *et al.* Prediction of Anti-Alzheimer's Activity of Flavonoids Targeting Acetylcholinesterase in silico. *Phytochem. Anal.* 28, 324–331 (2017).
16. German-Ponciano, L. J., Rosas-Sánchez, G. U., Rivadeneyra-Domínguez, E. & Rodríguez-Landa, J. F. Advances in the Preclinical Study of Some Flavonoids as Potential Antidepressant Agents. *Scientifica (Cairo)*. 2018, (2018).
17. Fleisch, V. C., Fraser, B. & Allison, W. T. *Biochimica et Biophysica Acta* Investigating regeneration and functional integration of CNS neurons: Lessons from zebrafish genetics and other fish species ☆. *BBA - Mol. Basis Dis.* 1812, 364–380 (2011).
18. Ma'arif, B. *et al.* The Effect of Ethanol Extract of *Marsilea crenata* Presley Leaves on Rotenone-Induced Zebrafish Locomotor Activity. *J. Pharm. Sci. Community* 19, 87–92 (2022).
19. Subramaniam, S. R. & Chesselet, M. F. Mitochondrial dysfunction and oxidative stress in Parkinson's disease. *Prog. Neurobiol.* 106–107, 17–32 (2013).
20. Radad, K. *et al.* Rotenone: From modelling to implication in Parkinson's disease. *Folia Neuropathol.* 57, 317–326 (2019).
21. Binienda, Z. K. *et al.* Chronic exposure to rotenone, a dopaminergic toxin, results in peripheral neuropathy associated with dopaminergic damage. *Neurosci. Lett.* 541, 233–237 (2013).
22. Lokanathan, Y., Omar, N., Ahmad Puz, N. N., Saim, A. & Hj Idrus, R. Recent updates in neuroprotective and neuroregenerative potential of *Centella asiatica*. *Malaysian J. Med. Sci.* 23, 4–14 (2016).
23. Safitri, D., Sukandar, E. Y. & Rachmamaryam, S. Effect of ethanolic extract of breadfruit (*Artocarpus altilis* [Parkinson] fosberg) leaves on ameliorating renal function of rat. *Asian J. Pharm. Clin. Res.* 9, 200–203 (2016).
24. Sharma, K. & Parle, M. Methanol extract of *Artocarpus heterophyllus* attenuates pentylenetetrazole induced anxiety like behaviours in ... Methanol extract of *Artocarpus heterophyllus* attenuates pentylenetetrazole induced anxiety like. *J. Med. Plants Stud.* 5, 181–186 (2017).
25. Deng, G. F. *et al.* Potential of fruit wastes as natural resources of bioactive compounds. *Int. J. Mol. Sci.* 13, 8308–8323 (2012).

26. Jin, H. *et al.* Mitochondria-targeted antioxidants for treatment of Parkinson's disease: Preclinical and clinical outcomes. *Biochim. Biophys. Acta - Mol. Basis Dis.* 1842, 1282–1294 (2014).
27. Hritcu, L. *et al.* Antidepressant flavonoids and their relationship with oxidative stress. *Oxid. Med. Cell. Longev.* 2017, (2017).
28. Ko, Y. H., Kim, S. K., Lee, S. Y. & Jang, C. G. Flavonoids as therapeutic candidates for emotional disorders such as anxiety and depression. *Arch. Pharm. Res.* 43, 1128–1143 (2020).
29. Ishola, I. O. *et al.* Antidepressant and anxiolytic effects of amentoflavone isolated from *Cnestis ferruginea* in mice. *Pharmacol. Biochem. Behav.* 103, 322–331 (2012).
30. Bhattacharyya, A., Chattopadhyay, R., Mitra, S. & Crowe, S. E. Oxidative stress: An essential factor in the pathogenesis of gastrointestinal mucosal diseases. *Physiol. Rev.* 94, 329–354 (2014).



JTL

www.teknolabjournal.com



Jurnal Teknologi Laboratorium

About this journal



Browse this journal



Editorial Team

Editor-in-Chief

Abdul Rohman (Pharmacist)

Department of Pharmaceutical Chemistry, Faculty of Pharmacy, Universitas Gadjah Mada, Yogyakarta, Indonesia)

Journal Manager

Budi Setiawan (Parasitologist)

(Department of Medical Laboratory Technology, Health Polytechnic of Yogyakarta, Indonesia)

Editorial Board

Dora Dayu Rahma Turista (Microbiologist)

(Department of Biology, University of Mulawarman, Indonesia)

Dipak Kumar Yadav (Physician)

(Kathmandu University, Nepal)

Christian Ebere Enyoh (Chemical)

(Imo State University, Owerri, Nigeria)

Gunes Bolatli (Physician)

(Department of Anatomy, Faculty of Medicine, Siirt University, Siirt, Turkey)

Anis Nurwidayati (Biologist)

(Vector-Borne Disease Research Unit Donggala, National Institute of Health Research and Development, Ministry of Health, Donggala, Central Sulawesi Province, Indonesia)

Sirisha Kanugala (Chemist)

(Department of Biotechnology Senior research fellow- CSIR-Indian Institute of Chemical Technology)

Anna Yuliana (Laboratory Technologist)

(STIKes Bakti Tunas Husada, Tasikmalaya, Indonesia)



Log in | Register

All Journals ▶ Jurnal Teknologi Laboratorium ▶ Archives ▶ Vol. 12 No. 1 (2023): In Progress



Jurnal Teknologi Laboratorium

About this journal



Browse this journal



Vol. 12 No. 1 (2023): In Progress



POLKESYO

Poltekkes Kemenkes Yogyakarta

DOI: <https://doi.org/10.29238/teknolabjournal.v12i1>

☑ Published : 2023-05-30

▣ Serology

Keluwih (*Artocarpus camansi*) extract effects in

zebrafish models of Parkinson's disease >

Marisca Evalina Gondokesumo, Krisyanti Budipramana, Putu Dea Angelita Putri, Ni Putu Diah Nopitasari, Martanty Aditya, Liza Yudistira Yusan

 DOI : <https://doi.org/10.29238/teknolabjournal.v12i1.406>

 Pages: 14-22

Published : 2023-05-30

211

Views

58

Downloads

Bacteriology

Effectiveness of mahkota dewa leaves extract as a biofilm inhibitor of propionibacterium acnes growth >

Rut Indah Susilo, Ali Napiah Nasution, Maya Sari Mutia

 DOI : <https://doi.org/10.29238/teknolabjournal.v12i1.393>

 Pages: 4-13

Published : 2023-06-01

177

Views

80

Downloads

Hematology

Relationship ff D-Dimer, Pt, Aptt, Albumin With Severity And Mortality Rate In Covid-19 Positive Patients >

Budi Santosa

 DOI : <https://doi.org/10.29238/teknolabjournal.v12i1.403>

Published : 2023-08-25

48

Views

The potential of Aloe vera gel as an alternative inductor in platelet aggregation test >

.

Gela Setya Ayu Putri, Andri Sukeksi

 DOI : <https://doi.org/10.29238/teknolabjournal.v12i1.392>

Published : 2023-06-21

339
Views

The effect of transportation on the stability of hematological examination >

Gilang Nugraha, Notrisia Rachmayanti, Moch. Sahri, Maulana Bagas Syaifulloh, Salsabillah Karunia Sugiarto

 DOI : <https://doi.org/10.29238/teknolabjournal.v12i1.308>

Published : 2023-08-17

53
Views

Case-Study

Enucleation for retinoblastoma in a 22-month-old boy >

Indri Ari Ningtyas, Empi Irawan


 DOI : <https://doi.org/10.29238/teknolabjournal.v12i1.409>

 Pages: 23-32

Published : 2023-07-18

91	29
Views	Downloads

Keywords



JURNAL TEKNOLOGI LABORATORIUM Published by Poltekkes Kemenkes Yogyakarta

is licensed under a Creative Commons Attribution-ShareAlike 4.0 International License.

Number of Visitors

00356017

[View My Stats](#)



JURNAL TEKNOLOGI LABORATORIUM

JURUSAN ANALIS KESEHATAN POLTEKKES KEMENKES YOGYAKARTA

P-ISSN : 23385634 < > E-ISSN : 25800191 Subject Area : Science, Education



0

Impact Factor



759

Google Citations



Sinta 2

Current Accreditation

[Google Scholar](#)

[Garuda](#)

[Website](#)

[Editor URL](#)

History Accreditation

2017

2019

2020

2021

2022

2023

Garuda

Google Scholar

[Does gender affect immune response in HIV patients?](#)

POLTEKKES KEMENKES YOGYAKARTA

Jurnal Teknologi Laboratorium Vol 10 No 1 (2021): inpress 14-21

2021

DOI: [10.29238/teknolabjournal.v10i1.261](https://doi.org/10.29238/teknolabjournal.v10i1.261)

Accred : Sinta 2

[Absolute leukocytes count and NLR as a diagnostic and prognostic biomarkers for severity of COVID-19 infection](#)

POLTEKKES KEMENKES YOGYAKARTA

Jurnal Teknologi Laboratorium Vol 10 No 1 (2021): inpress 03-05

2021

DOI: [10.29238/teknolabjournal.v10i1.263](https://doi.org/10.29238/teknolabjournal.v10i1.263)

Accred : Sinta 2

[Turkey](#)

POLTEKKES KEMENKES YOGYAKARTA

Jurnal Teknologi Laboratorium Vol 10 No 1 (2021): inpress 22-30

2021

DOI: [10.29238/teknolabjournal.v10i1.266](https://doi.org/10.29238/teknolabjournal.v10i1.266)

Accred : Sinta 2

[A simple method for isolation of rest of trypsinized stem cells with magnetic beads](#)

POLTEKKES KEMENKES YOGYAKARTA

Jurnal Teknologi Laboratorium Vol 10 No 1 (2021): inpress 01-02

2021

DOI: [10.29238/teknolabjournal.v10i1.268](https://doi.org/10.29238/teknolabjournal.v10i1.268)

Accred : Sinta 2

[Conserved B-cell epitope identification of envelope glycoprotein \(GP120\) HIV-1 to develop multi-strain vaccine candidate through](#)

[bioinformatics approach](#)

POLTEKKES KEMENKES YOGYAKARTA  [Jurnal Teknologi Laboratorium Vol 10 No 1 \(2021\): inpress 06-13](#)

 2021  [DOI: 10.29238/teknolabjournal.v10i1.274](#)  [Accred : Sinta 2](#)

[Molecular identification of pathogenic bacteria causing foodborne disease in Caulerpa racemosa](#)

POLTEKKES KEMENKES YOGYAKARTA  [Jurnal Teknologi Laboratorium Vol 10 No 1 \(2021\): inpress 31-39](#)

 2021  [DOI: 10.29238/teknolabjournal.v10i1.276](#)  [Accred : Sinta 2](#)

[Air-Dried and Wet Fixation on Fine Needle Aspiration Biopsy \(FNAB\) Specimen](#)

POLTEKKES KEMENKES YOGYAKARTA  [Jurnal Teknologi Laboratorium Vol 10 No 1 \(2021\): inpress](#)

 2021  [DOI: 10.29238/teknolabjournal.v10i1.279](#)  [Accred : Sinta 2](#)

[Digital communication in health promotion in handling tuberculosis sputum](#)

POLTEKKES KEMENKES YOGYAKARTA  [Jurnal Teknologi Laboratorium Vol 10 No 1 \(2021\): inpress](#)

 2021  [DOI: 10.29238/teknolabjournal.v10i1.285](#)  [Accred : Sinta 2](#)

[Multi drugs resistance to Diabetes Mellitus patients with tuberculosis in Manado City](#)

POLTEKKES KEMENKES YOGYAKARTA  [Jurnal Teknologi Laboratorium Vol 10 No 1 \(2021\): inpress 40-45](#)

 2021  [DOI: 10.29238/teknolabjournal.v10i1.286](#)  [Accred : Sinta 2](#)

[Konfirmasi Index Eritrosit Dengan Sediaan Apus Darah Tepi \(Sadt\) Pada Penduduk Tambaklorok Semarang Yang Terpajan Pb](#)

POLTEKKES KEMENKES YOGYAKARTA  [Jurnal Teknologi Laboratorium Vol 9 No 2 \(2020\): \(In Progress\)](#)

 2020  [DOI: 10.29238/teknolabjournal.v9i2.213](#)  [Accred : Sinta 2](#)

[View more ...](#)